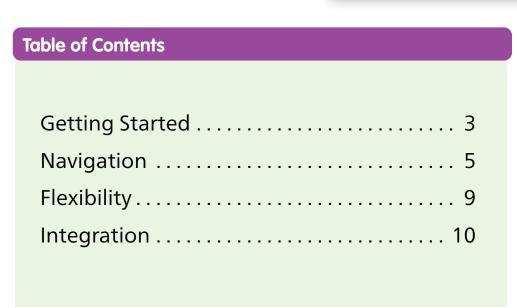
**Digital** SAVVAS Walkthrough D'Nealian® Handwriting **Grades K-5** 0:05 / 0:09 Handwriting Reimagined!

# realize.

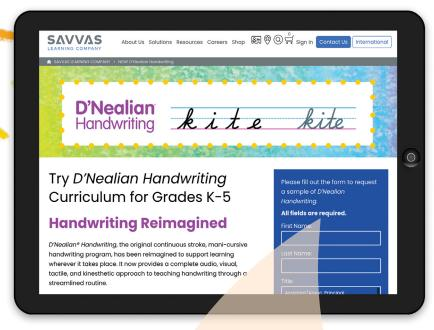
Savvas Realize® is the online
learning management system
from Savvas Learning Company
for D'Nealian® Handwriting.
Savvas Realize is one of the edtech
industry's most versatile learning
management systems (LMS). It's
engineered to support schools
with seamless LMS integration
and auto-rostering. Your full suite
of personalized teaching and
learning tools is just a click away.







Sign In for Anytime,
Anywhere Digital Access





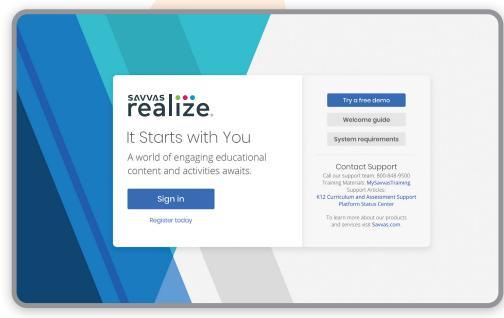
Go to **Savvas.com/handwriting-trial** and complete the form.



Check your email to retrieve your username and password.



Go to **SavvasRealize.com**, click Sign in, and enter your credentials.





3

### Handwriting Reimagined

D'Nealian Handwriting, the original manuscript-cursive handwriting program, now provides full digital functionality on Savvas Realize. Engaging resources support hands-on, tactile handwriting skill development.

#### **Robust Printable Resources** Print-on-demand Student Edition PDFs • Additional Practice worksheets for every lesson

• Stroke Modeling Animation

 Trace the Letter Write the Letter

**PLUS: Tracina** Cards, Family Letters, and More!

## **Interactive Student Practice** O Trace the capital letter A. AD) CC ♦ 🖸 Click the pencil in the toolbar. Start at the top and drive left down the ramp. Start at the top again and drive right do Cross at the middle. Brake and stop! Now you make the capital letter A. **UNIT 2: Writing Lowercase Letters**

Unidad 2: Escribir las letras minúsculas

letras que se forman por separado.

aprenda la escritura cursiva.

respeta la individualidad.

Su estudiante está aprendiendo a formar las letras utilizando el Programa de Caligrafía D'Nealian. La siguiente información le puede

• La clase está aprendiendo a escribir las letras en imprenta, que son

• Los modelos de letras que su estudiante está aprendiendo pueden ser

diferentes de los que usted aprendió a escribir. Las letras D'Nealian

harán que sea más fácil unir las letras, más adelante cuando la clase

son inclinadas y muchas tienen trazos finales. Estos trazos finales

• La letra de su estudiante puede diferir un poco de nuestro alfabeto ejemplar o de la letra de otros estudiantes. La filosofía D'Nealian

 Su estudiante está aprendiendo a formar las letras minúsculas según grupos de letras con trazos similares. Aprender las letras en estos grupos les permite a los estudiantes escribir palabras de inmediato.

ayudar a entender de qué se trata la enseñanza D'Nealian:

#### Dear family, Your student is now learning to form letters using the D'Neali D'Nealian® Handwriting

Handwriting program. The following information may help y understand D'Nealian handwriting instruction:

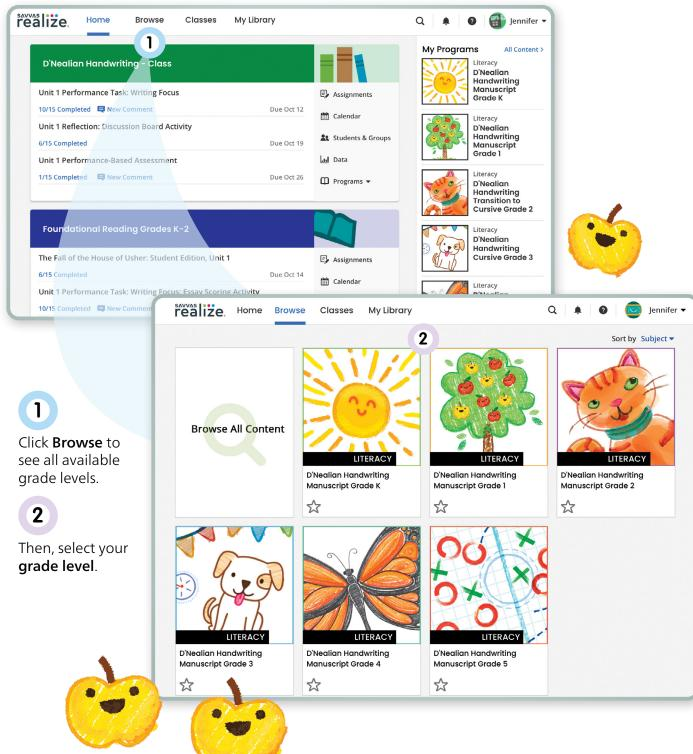
D'Nealian® Handwriting

- The class is learning manuscript printing, in which letters are
- The model letters your student is learning may be different you learned to print. D'Nealian letters slant, and many have strokes. These ending strokes will make it easy for letters to later when the class learns cursive handwriting.
- Your student's handwriting may differ somewhat from our s alphabet or from the handwriting of other students. The D'I philosophy respects individuality.
- Your student is learning to form lowercase letters in groups similar writing strokes. Learning letters in groups enables str write words immediately.

Celebrate and encourage your student's growing handwriting

### Teacher Home Page

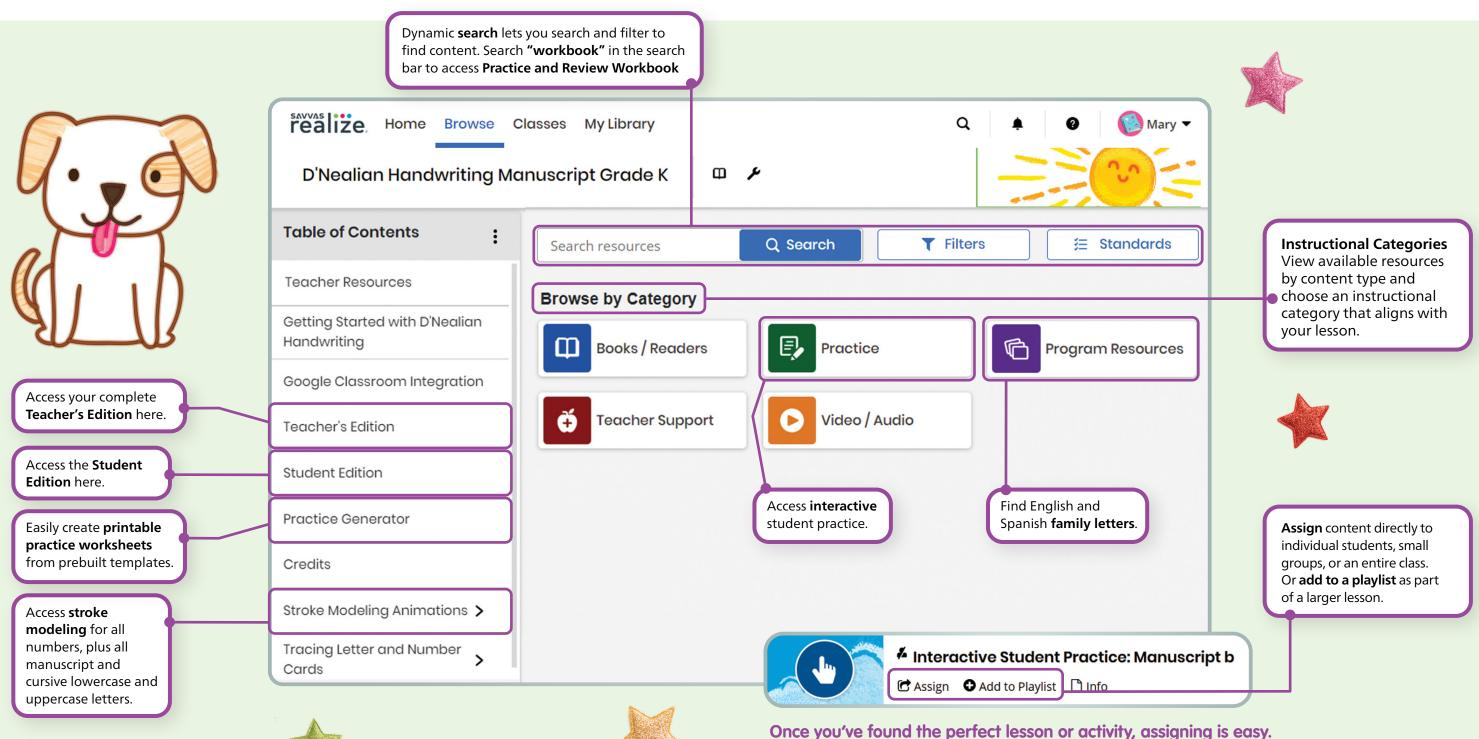
Welcome to D'Nealian Handwriting online. From the teacher home page, you can easily access your program, classes, assignments, and data.



### Program Dashboard







6

### Assign Activities

1

Identify the activity you want to assign.

2

Click on **Assign** for a given activity.

3

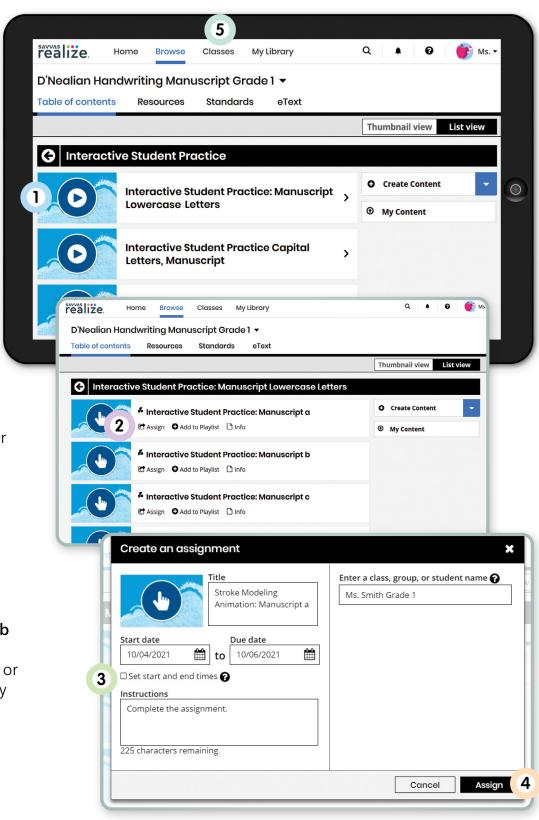
Fill in the date and instructions, then enter a class, group, or student name.

4

Click on **Assign**.

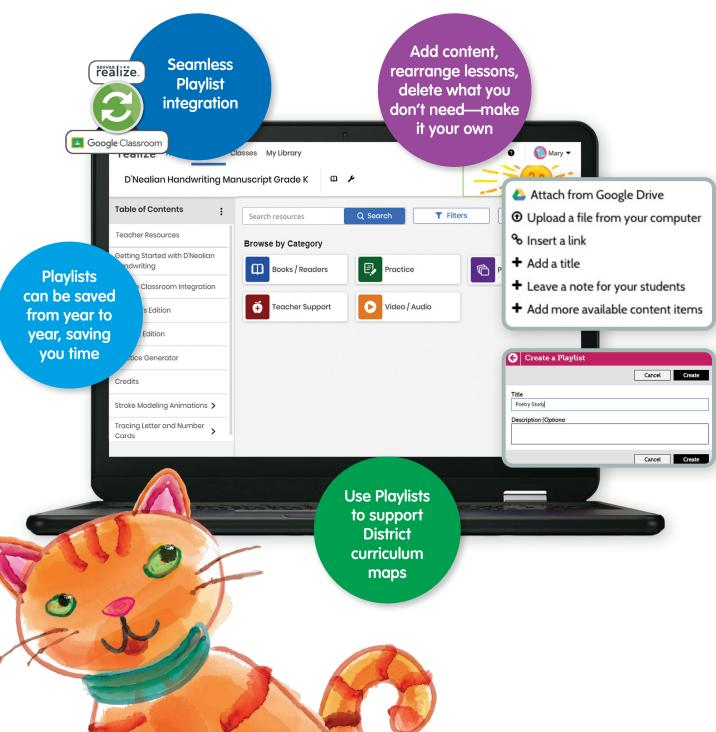
5

Click on the **Classes tab** to add students, edit information, and form or manage groups quickly and easily.



### Make It Your Own with Playlists

- Rearrange content.
- Add your own links and information.
- Upload resources.
- Reorder content to match your district's scope and sequence.




### Partnerships and Exclusive Tools


# Google for Education + realize.



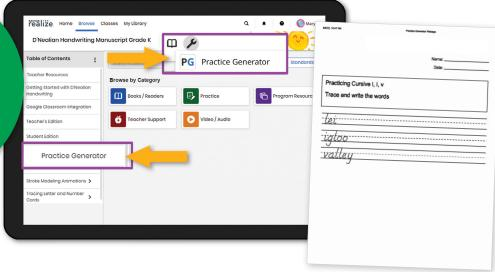
Share supported content from your Realize programs with your classes. Just click "Share Google Classroom" and Realize will do the rest for you.



Add links from your Google Drive™ directly into your Realize lessons and quickly assign those links to your students.



**Use the Practice Generator to** quickly and easily create customized handwriting practice from pre-built templates





10

#### **Secure Roster Sync**

Be off and running when class starts. Sync your Google® Classroom rosters easily with Realize. Students log in once and have access to everything.

#### **Assignment and Score Sharing**

Assignable content shows in the student's Google Classroom stream. Completed work is shared and recorded in both Realize and Google Classroom.



### Schoology

The new Savvas Realize LTI-Advantage integration supports Canvas® and Schoology® and any LTI-compliant LMS. Choose the system that works best for you. Easily upload Realize programs onto your LMS and immediately start teaching.



### OneDrive

With Savvas Realize, you can upload a file directly from Microsoft® OneDrive® and share with students.

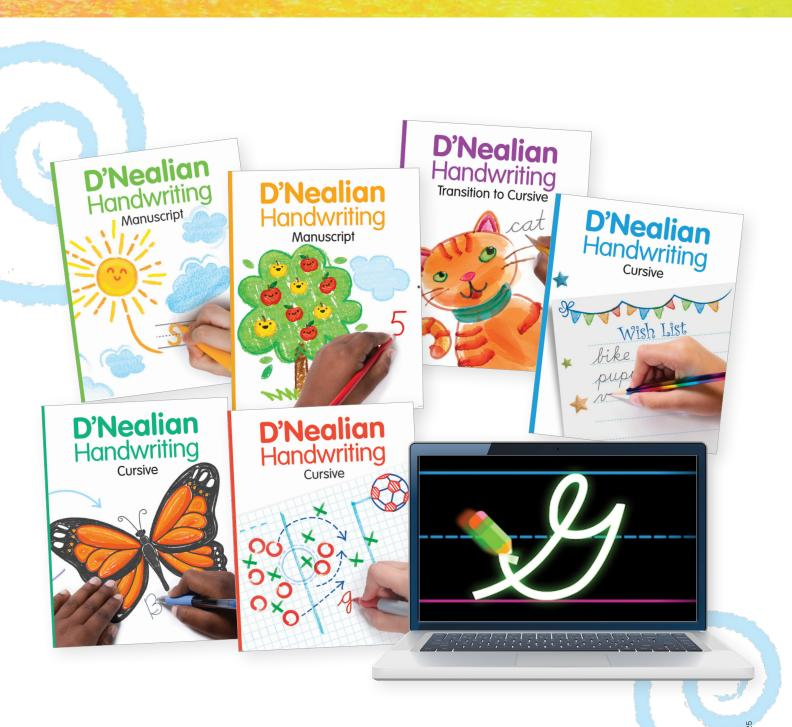
#### **SAVVAS** EasyBridge

#### **Time-saving Solution**

Provides districts with single sign-on support and automated class rostering. Contact your Savvas Account Manager for details.

Google and the Google logo are registered trademarks of Google, LLC, OneDrive is a registered trademark of Microsoft Corporation Canvas® is a registered servicemark of Instructure. Inc.

11





Learn more at

Savvas.com/dnealian-handwriting

SAVVAS

Savvas.com 800-848-9500 Join the Conversation @SavvasLearning







